

**Daily Report** 

**Project:** November 6, 2019 **Durham Meadows Pipeline Installation** Date: **Location:** South Main Street, Middletown CT Day of Week: Wednesday Project #: AECOM: 60445033 Report No: 25 Page: 1 of 6 **Contractor: Ludlow Construction** 

**Weather Conditions** 

Conditions: Night

**Temperature** ( ${}^{\circ}$ **F**): High 55 ${}^{\circ}$ F Low 45 ${}^{\circ}$ F

Contra	ecto	rs &	& Su	bc	ontractors Workforce	•			Equipment in Use				
Trade	#	x	hrs		Trade	#	X	hrs	Type	#	2	ĸ ]	hrs
					Ludlow Construction								
					Superintendent	1	X	8	Dump truck	4	Х	(	8
HDR (representing USACE)					Safety Officer	1	X	8	Excavator	1	Х	ζ.	8
Field Engineer	1	X	8		Dump truck Operator	3	X	8	Skid Steer Loader	1	У	ζ.	8
					Excavator Operator	1	X	8	Plate Compactor	1	У	ζ	8
					Skid Steer Operator	1	X	8	Jumping Jack Compactor	1	У	ζ.	8
					Laborers	4	X	8	Light Tower	3	У	ζ.	8
					Sub-contractor				Mid-size Excavator	1	У	ζ.	8
					Dump truck Operator	1	X	8					
					Flaggers								
					Compression tester	1	X	8					
					Middletown Police Dept.								
					Traffic officer	2	X	8					

#### Summary of Work

#### Visitors:

#### Notes:

- Starting from Sta. 143+17
- Using native backfill
- 1900 on site
- 1930 breaking ground
- 2000 installing corporation stop on first pipe section, trench is ready for placement
- $2015 1^{st}$  section in
  - Placing, compacting pipe bedding and laying warning tape
- 2030 trenching for 2<sup>nd</sup> section
  - Compacting 1st backfill lift over 1st section with plate compactor
- $2035 2^{\text{nd}}$  section in
  - Placing, compacting pipe bedding and laying warning tape
  - Compaction testing 1st lift over 1st section passed
- $2050 3^{rd}$  section in
  - Placing, compacting pipe bedding and laying warning tape
- 2130 4<sup>th</sup> section in
  - Placing, compacting pipe bedding and laying warning tape
- $2200 5^{th}$  section in
  - Placing, compacting pipe bedding and laying warning tape
- 2220 6<sup>th</sup> section in
  - Placing, compacting pipe bedding and laying warning tape
- $2255 7^{th}$  section in

1. Offinors	Res. Representative:	F. Grimberg	Date:	11/6/19
-------------	----------------------	-------------	-------	---------



**Daily Report** 

Project:	Durham Meadows Pipeline Installation	Date:	November 6, 2019
Location:	South Main Street, Middletown CT	Day of Week:	Wednesday
Project #:	AECOM: 60445033	Report No:	25
Contractor:	Ludlow Construction	Page:	2 of 6
	compacting pipe bedding and laying warning tape		
2300 – workers ta - Leaving s			
Leaving	site now		
Payment Items	:		

Res. Representative: F. Grimberg Date: 11/6/19

**Daily Report** 

**Project:** Date: November 6, 2019 **Durham Meadows Pipeline Installation** Day of Week: Wednesday **Location:** South Main Street, Middletown CT Report No: 25 Project #: AECOM: 60445033 Page:  $3 \ \mathrm{of} \ 6$ **Contractor: Ludlow Construction** 




Figure 1 – End of water main at Sta. 143+17, ready to place 1st pipe section

=================================
-----------------------------------

**Daily Report** 

Project:Durham Meadows Pipeline InstallationDate:November 6, 2019Location:South Main Street, Middletown CTDay of Week:WednesdayProject #:AECOM: 60445033Report No:25Contractor:Ludlow ConstructionPage:4 of 6



Figure 2 – Native backfill pile dumped at Sta. 143+17

=================================
-----------------------------------

**Daily Report** 

**Project:** Durham Meadows Pipeline Installation Date: November 6, 2019 Day of Week: Wednesday **Location:** South Main Street, Middletown CT Report No: 25 Project #: AECOM: 60445033 **5** of **6** Page: **Contractor: Ludlow Construction** 




Figure 3 – Attaching 3<sup>rd</sup> pipe section

Res. Representative:	F. Grimberg	<b>Date:</b> 11/6/19
----------------------	-------------	----------------------

**Daily Report** 

Project:Durham Meadows Pipeline InstallationDate:November 6, 2019Location:South Main Street, Middletown CTDay of Week:WednesdayProject #:AECOM: 60445033Report No:25Contractor:Ludlow ConstructionPage:6 of 6




Figure 4 – Attaching 6<sup>th</sup> pipe section, 5<sup>th</sup> section passes under storm drain seen at bottom of picture

=================================
-----------------------------------