

Informational Photo 1: "Upper Furnace"


Informational Photos



Informational Photo 2: Upper furnace day tank and lifter pump



Informational Photo 3: "Lower Furnace"

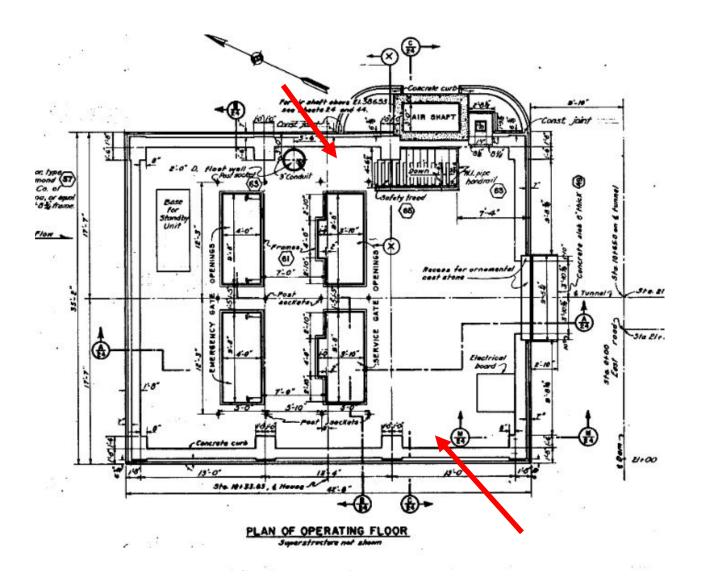


Informational Photo 4: "Lower Furnace"



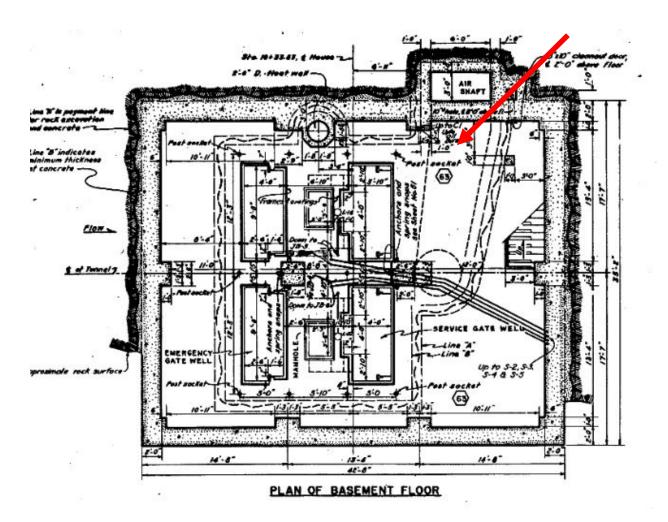
Informational Photo 5: Existing Pryco PY5 Generator Day Tank

Informational Plans



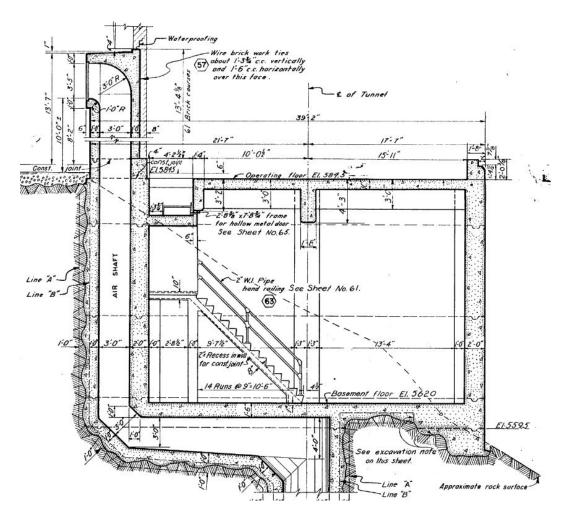
Informational Photo 6: Plan of the operating floor. "Upper" floor plan. Red arrows depict approximate locations for new heating ducts and floor grates.

Informational Plans



Informational Photo 7: Plan of the basement floor. "Lower" floor plan. Red arrow depicts the approximate location for the new oil fired hot air furnace.

Informational Plans



Informational Photo 8: Elevation of the basement floor. "Lower" floor elevation.